

73

MQ

July 2005

In this issue

- 3 WebSphere MQ Version 6.0 why it's important
- 5 Writing a self-subscribing input node for WebSphere Business Integration Message Broker
- 14 Getting started with configuration event messages part 2
- 38 Exploiting WebSphere Business
 Integration Message Broker
 statistics for accounting
 purposes
- 50 MQ news

© Xephon Inc 2005

MQ Update

Published by

Xephon Inc PO Box 550547 Dallas, Texas 75355 USA

Phone: 214-340-5690 Fax: 214-341-7081

Editor

Trevor Eddolls

E-mail: trevore@xephon.com

Publisher

Colin Smith

E-mail: info@xephon.com

Disclaimer

Readers are cautioned that, although the information in this journal is presented in good faith, neither Xephon nor the organizations or individuals that supplied information in this journal give any warranty or make any representations as to the accuracy of the material it contains. Neither Xephon nor the contributing organizations or individuals accept any liability of any kind howsoever arising out of the use of such material. Readers should satisfy themselves as to the correctness and relevance to their circumstances of all advice, information, code, JCL, scripts, and other contents of this journal before making any use of it.

Subscriptions and back-issues

A year's subscription to *MQ Update*, comprising twelve monthly issues, costs \$380.00 in the USA and Canada; £255.00 in the UK; £261.00 in Europe; £267.00 in Australasia and Japan; and £265.50 elsewhere. In all cases the price includes postage. Individual issues, starting with the July 2000 issue, are available separately to subscribers for \$33.75 (£22.50) each including postage.

Contributions

When Xephon is given copyright, articles published in *MQ Update* are paid for at the rate of \$160 (£100 outside North America) per 1000 words and \$80 (£50) per 100 lines of code for the first 200 lines of original material. The remaining code is paid for at the rate of \$32 (£20) per 100 lines. To find out more about contributing an article, without any obligation, please download a copy of our *Notes for Contributors* from www.xephon.com/nfc.

MQ Update on-line

Code from *MQ Update*, and complete issues in Acrobat PDF format, can be downloaded from our Web site at www.xephon.com/mq; you will need to supply a word from the printed issue.

© Xephon Inc 2005. All rights reserved. None of the text in this publication may be reproduced, stored in a retrieval system, or transmitted in any form or by any means, without the prior permission of the copyright owner. Subscribers are free to copy any code reproduced in this publication for use in their own installations, but may not sell such code or incorporate it in any commercial product. No part of this publication may be used for any form of advertising, sales promotion, or publicity without the written permission of the publisher.

Printed in England.

WebSphere MQ Version 6.0 – why it's important

The recently-announced Version 6.0 of WebSphere MQ contains, IBM claims, in excess of 150 enhancements, amongst which can be found improved support for building and using Enterprise Service Buses (ESBs).

"What's an ESB?" you ask. Well, earlier in the year IBM was describing it as a way of connecting everything to everything. An ESB makes use of messaging technology plus Service-Oriented Architecture (SOA), XML, Web services protocols, and intelligent routing to allow disparate systems to be linked together. So that's all the fashionable acronyms in one product!

WebSphere MQ already includes a large library of connectors to Oracle, SAP, and Siebel systems applications, as well as mainframe systems such as CICS and IMS.

It's been over two years since WebSphere was last upgraded – and IBM has made available nine support packs since then. Those packs have needed to increase the amount of messaging and length of messages the software supports, so in WebSphere 6.0 IBM has increased the size of the queues in which messages can be stored from 1GB to 4GB.

Although IBM claims to have 12,000 customers, it knows that there are a lot of sites out there that could be using WebSphere – and it's looking to get their business. So if they're not using WebSphere, what are they doing? Figures being bandied about suggest that around three-quarters of middleware users are using little more than FTP plus a bit of home-grown code to move data around the enterprise. And, although you might suggest that they would say that wouldn't they, IBM is claiming that this low-level technology is beginning to show clear signs of not being enough.

There are other pressures that these companies are facing. For example, there is a lot of talk about SOA and other modern approaches to getting the most out of legacy applications.

In addition, there are regulatory compliance issues (we're talking Sarbanes-Oxley and HIPAA). And thirdly there is the difficulty of supply-chain integration. Companies are realizing that they need to integrate their internal data in order to be able to provide the accurate data quickly to their suppliers.

But what happens at sites where FTPing and custom-code seem to be working at the moment? What's IBM's master plan to get their business? Cunningly, IBM has incorporated a file transfer application that allows customers to continue working in much the same way. Customers who like their home-grown scripts can make use of a new utility that allows the scripts to be incorporated into WMQ. The utility supports a scripting language designed to help customers migrate their scripts to WMQ and take advantage of WMQ's functions.

The users know what they are doing because it's similar, but the advantages of WMQ are added on – WebSphere MQ will make sure that any intended recipient is ready to receive the file and it will also confirm that the message has been received after it has been sent. And your friendly neighbourhood IBM salesman will be glad to spell out the benefits of logging each activity, assured delivery, and MQ's monitoring and configuration tools. It's a manageable, auditable, and reliable message-queueing and data-integration framework – they'll say.

Also new is an Explorer console that's derived from the Eclipse IDE framework. What makes it special is that it runs under Linux or Windows and allows users to control their entire MQ infrastructure – and that includes z/OS and iSeries.

Having an interface to the Eclipse open source programmer's workbench means that the many Eclipse-based development and testing tools are now available for the development of applications that can use the WMQ message bus for communication with the other parts of a company's IT infrastructure. This makes it easier for WMQ users to build composite applications or make use of a service-oriented architecture.

What else is included in those 150 enhancements? Developers who like working on Windows will be pleased with integrated support for .NET classes. This allows .NET applications to natively invoke MQ. There's also SOAP support (another must-have acronym). WebSphere Version 6.0 can send and receive Simple Object Access Protocol (SOAP) messages, which are often used in establishing Web services between applications running on disparate systems. Previously, WebSphere MQ could only read SOAP messages; now SOAP-based messaging is tightly integrated.

Enhancements also include 64-bit interfaces on AIX, HP-UX, and Solaris. The updated version also includes platform support for Linux for iSeries and Linux for pSeries.

And, when used with WebSphere Application Server (WAS) and WebSphere Business Integration (WBI), there's ESB capability – or did I mention that earlier?

Nick Nourse Independent Consultant (UK)

© Xephon 2005

Writing a self-subscribing input node for WebSphere Business Integration Message Broker

This article describes a way to implement an input node that subscribes itself to publications in a WebSphere Business Integration Message Broker (hereafter called WebSphere BI MB) environment.

PUBLISH/SUBSCRIBE COMMUNICATION

In general, there are different communication methods available when exchanging information between applications. The most commonly used one is a request/response pattern, where one application is sending a request to a second

application and this returns information in a response. Such communication is used in most client/server applications. It needs the first application to be aware of the second one and know how to reach the application.

Asecond pattern is one-way, or fire-and-forget, communication. In this style, an application sends some information and does not get back any indication whether or not the information has been processed. Such communication is often used with WebSphere MQ, where a WebSphere MQ queue manager can be certain that the message is delivered.

A third communication method is the publish-and-subscribe pattern. In this method, the sending and the receiving applications are decoupled. There is one application providing information about a specific topic – providing the information is called publishing. There can be zero, one, or any other number of applications that are interested in information about the topic. Registering an interest in a topic is called a subscription. The publishing application usually doesn't know whether or not there are applications requesting the information. Therefore there must be a component that mediates between the publishing and the subscribing applications. Such a component is called a message broker.

MESSAGE PROCESSING IN WEBSPHERE BI MB

WebSphere BI MB is a message broker that supports all kinds of communication. It allows users to write message flows that process or send messages. It is also a full-function message broker.

MESSAGE PROCESSING THE MESSAGE BROKER

A message in WebSphere BI MB can be processed using a message flow. A message flow is a definition of actions to a message. The actions are called nodes. The way that the nodes are wired determines how the message is processed. A message flow always starts with an input node. There are

different kinds of input node already available with the broker – for example an MQInput node can be used to read messages from a WebSphere MQ queue. Any user can define additional input nodes.

If a message is received by the input node, the message broker starts processing it. As part of the message flow, other messages, either responses to the actual message or new request messages, can be generated.

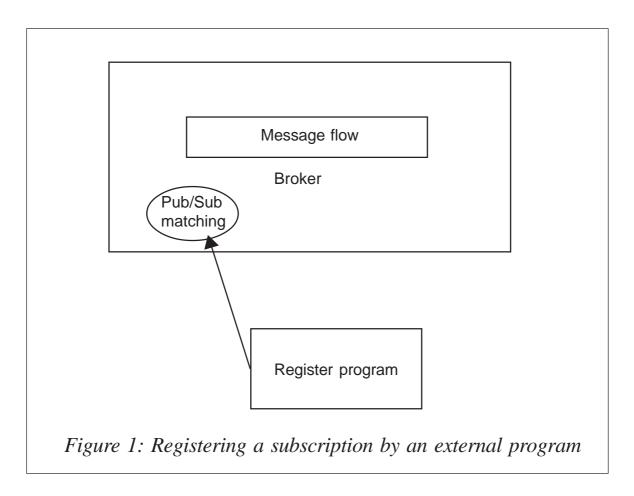
PUBLISH/SUBSCRIBE IN THE MESSAGE BROKER

WebSphere BI MB can also be used by publish/subscribe applications. Publishing is not done directly; instead, a publisher sends a message to a message flow. One of the provided nodes of the message broker is a publication node. If the message being processed reaches such a publication node in the message flow, it triggers the distribution of the information to the subscriber. The broker checks for subscriptions to the associated topic for the current message and sends out information to the subscribers.

In contrast to publishing, a subscriber must directly register its interest in information about a specific topic by sending a message to the broker. Such subscription requests are handled by a WebSphere BI MB internal message flow. Part of the subscription request is the topic and the destination where the subscriber waits for the information. Such a destination is in many cases a WebSphere MQ message queue.

SUBSCRIBING MESSAGE FLOWS TO A TOPIC

To issue a subscription request message to the message broker a program must be started. It can then actively send a message with its selection criteria to the message broker. Unfortunately, a normal message flow can't issue a subscription. The main reason is that the message flow does not become active until the first message arrives. It never gets a message because the input queue of the message flow has



not subscribed to the particular topic – because it is not yet active.

The standard solution for this problem is to provide an external program that initiates the subscription on behalf of the message flow, as shown in Figure 1. The external program sends a subscription request to the message broker and registers the message flow. The subscription request specifies the input queue name of the message flow as the destination for the publications. The response to the subscription request is handled by the external program. It can check whether subscribing to the requested topic was successful. Once the subscription is complete, the message broker sends all publications about the selected topic to the message flow's input queue.

This solution has some issues. The main problem can result from the situation where at installation time of the message

flow, the step to run the external program is not performed and therefore there is no subscription. Other problems can occur, for example, if the issuing of the subscription is not successful and this is not detected. It is also possible that the subscription disappears after some time. There are some situations where the broker itself cancels a subscription, for example, if the information cannot be delivered. It may also happen that the subscription is inadvertently deleted by a WebSphere BI MB publish and subscribe administrator. Therefore it is necessary to check the existence of the subscription every so often.

Another drawback with this external program can become apparent if topic security is activated by running the broker domain with a User Name Server. The external program potentially runs with a different user ID from the message flow. This may lead to inconsistencies in the security settings; for example, it may happen that the user of the external program is not allowed to subscribe to the specific topic while the message owner (the user ID of the message broker) is allowed. The user of the external program must then be allowed access to the topic. Another possibility is to run the program with the user ID that is also used to run the message broker. Therefore someone must log on to the system with this user ID and run the program. Since a message broker user ID is usually a functional user ID not suited to logon, this requires a lot of administration.

A SELF-SUBSCRIBING MESSAGE FLOW

The drawbacks described in the previous sections are not acceptable in some situations. One such situation arose for WebSphere Business Integration for Financial Networks (abbreviated to WebSphere BI for FN) – an IBM software product. This product exploits the message broker. It consists of a base product and extensions that provide access to different financial networks. For some accounting services in the product, it is necessary to publish message broker statistics and accounting information and process a message flow. For further details about WebSphere BI for FN see www.ibm.com/software/integration/wbifn.

Relying on correct installation actions and regularly checking that the subscriptions still exist is not appropriate. In situations where the subscriptions are not processed, the usage of the product is not correctly accounted for. To avoid these situations, different methods of allowing a message flow to subscribe itself to a topic have been evaluated.

The first and most obvious method is to write its own input node as a plug-in input node. This would allow all the processing needed to send the subscription message and check the results to be coded. The node could regularly check that the subscription still exists. The main drawback with this method is that it duplicates a lot of the message broker that already exists, for example the MQInput node processing, constructing and parsing MQRFH2, and XML data structures. To avoid this, another method has been developed.

THE MAIN IDEA

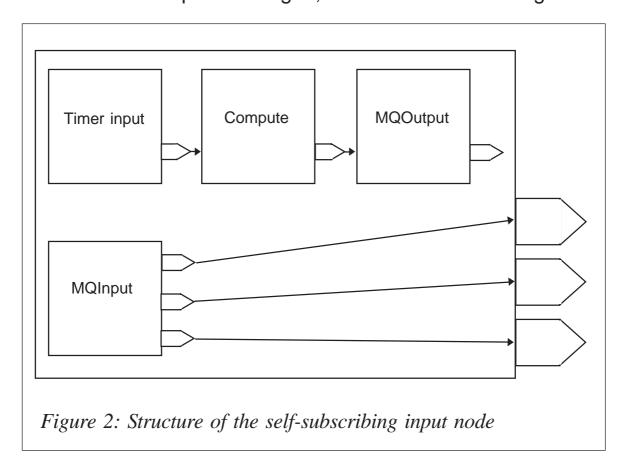
For a message flow, the main problem with subscribing to a topic is that it doesn't become active until a message is received that triggers processing. This problem has been bypassed by letting the message flow subscribe itself to the requested topic. The processing for the subscription is triggered by another input node that is already available with WebSphere BI for FN Base. This node is a timer input node; it regularly issues timer input messages. The interval between issuing the messages is a property of the input node. Timer messages are simple WebSphere BI for FN messages consisting of only MQMD and MQRFH2.

Every time the timer input node issues a message to its out terminal, the timer input messages are used to trigger subscription processing. Within the processing path that follows the out terminal, a subscription request message is generated and sent to subscribe the current message flow to the requested topic. Therefore the name of the WebSphere MQ queue name for the main processing in the message flow is passed as a destination for the publications. The

subscriptions can be processed with varying degrees of complexity. For example, it is possible simply to issue the subscription message to the broker, or there could be another MQInput node in the subscription processing that receives the response to the subscription request, analyses the completion information and issues messages in the case of errors. The level of complexity depends on the amount of recoverability needed.

To build the subscription request message, send it to the broker, and analyse the response, standard WebSphere BI MB nodes (such as Compute and MQOutput nodes) can be used.

The timer input node has a property that determines the interval between issuing the timer input messages. The first message is always issued directly after the message flow is started. How to set this property needs to be carefully considered. In normal situations it is sufficient to process just the initial timer input messages; then no further messages are



needed. This could be simulated by using a very large timeout that results, for example, in one message per month. Since this mechanism was developed also to handle situations where things are not working as expected (for example the subscription is inadvertently deleted), a shorter interval was selected. This way, the subscription is issued once per day. This is not a problem since duplicate subscriptions are ignored by the broker. The overhead for one subscription processing per day was considered to be acceptable.

THE SELF-SUBSCRIBING INPUT NODE

The processing to subscribe a message flow to specific publications is needed for different reasons in WebSphere BI for FN. Therefore, another goal of the development was to create an input node that can be used in any place where a WebSphere BI MB MQInput node is used. This was achieved by creating a sub-flow that is made available as a plug-in for WebSphere BI for FN internal processing. This section describes some alternative implementations.

The sub-flow comprises two different parts, as shown in Figure 2. One part is the WebSphere BI MB MQInput node. The second part is the processing for subscribing the message flow to the defined topics.

As shown in Figure 2, for message flow processing, the MQInput node is the central component of the self-subscribing input node. All output terminals of this node are directly connected as output nodes of the new node. Similarly, all properties of the MQInput node are propagated as properties of the self-subscribing input node. From this perspective, the new node looks identical to an MQInput node.

The process for subscribing the message flow also needs some parameters to perform its tasks. First of all, it needs the information about the input queue name for 'normal' processing within the message flow. This information is available to the sub-flow because it's a mandatory property of the MQInput

node. The information can be accessed by connecting a property from another node to the same property of the self-subscribing input node connected by the input queue name for the MQInput node. This way, the information for the subscription and for the MQInput node are always consistent. The same thing could be done for the topic of the subscription. This would make the topic property of the self-subscribing input node a mandatory property. Whether you implement it this way depends on what you want to do in the 'normal' processing path. If you need the semantics of the topic property of the MQInput node, then you would probably promote another property for the topic of the publication that the message flow needs to process.

WebSphere BI for FN uses the self-subscribing input node for different purposes. In one situation, the message flow needs to process only local broker publications, while in another situation the message flow registers for publications that are issued anywhere in the broker domain. Such options can be specified as part of the subscription request. To allow the specification of such options for the self-subscribing input node, another property can be introduced. This way the node can be used for all kinds of subscriptions.

During the processing of the subscription requests, errors can occur. This could be a permanent failure (like incorrect parameters for the subscription), or a temporary failure (for example, the message flow is not allowed to subscribe to the requested topic). In any case, error handling needs to be carefully defined. You can follow the WebSphere BI MB standard and connect all failure terminals belonging to the nodes needed for subscription processing to the failure terminal of the self-subscribing input node. Another way is for the node itself to send messages to an operator to resolve the problem. Which solution you choose depends on your overall error handling strategy within message flows.

CONCLUSION

Having a self-subscribing input node allows a message flow

to subscribe itself to any kind of publication processed by the WebSphere BI MB message broker. This node can be used in any message flow in the same way as other input nodes, for example instead of an MQInput node. Internally it consists mainly of WebSphere BI MB standard nodes, so the costsof implementing the nodes are minimized.

```
Michael Groetzner (michael_groetzner@de.ibm.com)
IBM (Germany)
```

© IBM 2005

Getting started with configuration event messages – part 2

This month we continue the code to capture configuration event messages.

```
* STRING LIST ATTRIBUTE
ATTR-STRING-LIST SECTION.
* SET UP ADDRESS OF HEADER AND FIELD
     SET ADDRESS OF LNK-MQCFSL TO DATA-PTR.
    MOVE DATA-PTR-NUM TO STRING-PTR-NUM.
                               TO ADDRESS OF MQCFSL-STRINGLENGTH.
     SET STRING-PTR
                               TO STRING-PTR-NUM.
     ADD 4
     SET ADDRESS OF LNK-STRING TO STRING-PTR.
* SCAN FOR ATTRIBUTE AND FILL OBJECT ATTRIBUTE TABLE
     PERFORM WITH TEST BEFORE VARYING J FROM 1 BY 1 UNTIL
         J > ASL-NUMBER OR ASL-ID(I, J) = MQCFSL-PARAMETER
     END-PERFORM.
* ATTRIBUTE IS IN PROGRAM TABLE SO ADD IT
     IF ASL-ID(I, J) = MQCFSL-PARAMETER THEN
       SET ASL-SET(I, J) TO TRUE
MOVE MQCFSL-COUNT TO ASL-COUNT (I, J)
       MOVE MQCFSL-STRINGLENGTH TO ASL-LENGTH (I, J)
* ADD THE NUMBER OF STRINGS CONTAINED IN THE STRING LIST
       IF ASL-COUNT (I, J) = \emptyset THEN
         MOVE 1 TO ASL-COUNT(I, J)
         MOVE 'NO-ENTRIES' TO ASL-VALUE(I, J, 1)
       ELSE
         PERFORM VARYING K FROM 1 BY 1 UNTIL K > ASL-COUNT (I, J)
           MOVE LNK-STRING (1:MQCFSL-STRINGLENGTH) TO
              ASL-VALUE(I, J, K)
                           MOCFSL-STRINGLENGTH TO STRING-PTR-NUM
            ADD
```

```
SET ADDRESS OF LNK-STRING
                                             TO STRING-PTR
        END-PERFORM
      END-IF
     FLSF
* UNKNOWN ATTRIBUTE
              MQCFSL-PARAMETER TO W-ERROR-11-NUM
       MOVE
      MOVE
              SPACES
                               TO W-SYSPRINT-DATA
       STRING '||| UNKNOWN STRINGLIST PARAMETER ' W-ERROR-11
                DELIMITED BY SIZE INTO W-SYSPRINT-DATA
       PERFORM PRINT-LINE
     END-IF.
* SKIP OVER PROCESSED STRING LIST ENTRIY
     ADD MQCFSL-STRUCLENGTH TO DATA-PTR-NUM.
* AND RETURN
 ATTR-STRING-LIST-END.
    FXIT.
    EJECT
* STRING ATTRIBUTE
ATTR-STRING SECTION.
* SET UP ADDRESS OF HEADER AND FIELD
     SET ADDRESS OF LNK-MQCFST TO DATA-PTR.
    MOVE DATA-PTR-NUM
                               TO STRING-PTR-NUM.
     ADD LENGTH OF LNK-MQCFST TO STRING-PTR-NUM.
     SET ADDRESS OF LNK-STRING TO STRING-PTR.
     FVALUATE MOCEST-PARAMETER
* GET SOME VALUES OUT OF HEADER
       WHEN MQCACF-EVENT-USER-ID
         MOVE LNK-STRING (1:MOCFST-STRINGLENGTH) TO WEH1-USER
       WHEN MQCACF-EVENT-Q-MGR
         MOVE LNK-STRING (1:MQCFST-STRINGLENGTH) TO WEH1-QMGR
* MAYBE A COBOL GURU WILL DO THIS BETTER....
       WHEN MQCACH-CHANNEL-NAME
         IF WEH1-OBJECTTYPE = 'CHANNEL' THEN
           MOVE LNK-STRING (1:MQCFST-STRINGLENGTH) TO
                                                  WEH1-OBJECTNAME
        END-IF
       WHEN MOCA-NAMELIST-NAME
         IF WEH1-OBJECTTYPE = 'NAMELIST' THEN
           MOVE LNK-STRING (1:MQCFST-STRINGLENGTH) TO
                                                  WEH1-OBJECTNAME
        END-IF
       WHEN MQCA-PROCESS-NAME
         IF WEH1-OBJECTTYPE = 'PROCESS' THEN
           MOVE LNK-STRING (1:MQCFST-STRINGLENGTH) TO
                                                  WEH1-OBJECTNAME
        END-IF
       WHEN MOCA-O-NAME
         IF WEH1-OBJECTTYPE = 'QUEUE'
           MOVE LNK-STRING (1:MQCFST-STRINGLENGTH) TO
                                                  WEH1-OBJECTNAME
```

```
END-IF
       WHEN MQCA-STORAGE-CLASS
         IF WEH1-OBJECTTYPE = 'STGCLASS' THEN
           MOVE LNK-STRING (1:MOCFST-STRINGLENGTH) TO
                                                  WEH1-OBJECTNAME
         END-IF
       WHEN MQCA-Q-MGR-NAME
         IF WEH1-OBJECTTYPE = 'QMGR' THEN
           MOVE LNK-STRING (1:MOCFST-STRINGLENGTH) TO
                                                  WEH1-OBJECTNAME
         FND-IF
       WHEN MQCA-AUTH-INFO-NAME
         IF WEH1-OBJECTTYPE = 'AUTHINFO' THEN
           MOVE LNK-STRING (1:MOCFST-STRINGLENGTH) TO
                                                  WEH1-OBJECTNAME
         END-IF
       WHEN MOCA-CF-STRUC-NAME
         IF WEH1-OBJECTTYPE = 'CFSTRUCT' THEN
           MOVE LNK-STRING (1:MQCFST-STRINGLENGTH) TO
                                                  WEH1-OBJECTNAME
         END-IF
     END-EVALUATE.
* SEARCH FOR ATTRIBUTE IN PROGRAM TABLE
     PERFORM WITH TEST BEFORE VARYING J FROM 1 BY 1 UNTIL
         J > AS-NUMBER OR AS-ID(I, J) = MQCFST-PARAMETER
     END-PERFORM.
* ATTRIBUTE FOUND, SO PUT INTO TABLE
     IF AS-ID(I, J) = MQCFST-PARAMETER THEN
       MOVE LNK-STRING (1:MQCFST-STRINGLENGTH) TO AS-VALUE(I, J)
       MOVE MQCFST-STRINGLENGTH
                                               TO AS-LENGTH(I, J)
       SET AS-SET(I, J)
                                               TO TRUE
* UNKNOWN STRING ATTRIBUTE
     ELSE
       MOVE
             MQCFST-PARAMETER TO W-ERROR-11-NUM
                                 TO W-SYSPRINT-DATA
       MOVE
               SPACES
       STRING '||| UNKNOWN STRING PARAMETER ' W-ERROR-11
               DELIMITED BY SIZE INTO W-SYSPRINT-DATA
       PERFORM PRINT-LINE
     END-IF.
* SKIP OVER PROCESSED ATTRIBUTE
     ADD MQCFST-STRUCLENGTH TO DATA-PTR-NUM.
* AND RETURN
 ATTR-STRING-END.
     EXIT.
     EJECT
* STRING INTEGER ATTRIBUTE
 ATTR-INTEGER SECTION.
* SET UP ADDRESS OF HEADER AND FIELD
     SET ADDRESS OF LNK-MQCFIN TO DATA-PTR.
* CHECK VARIOUS FIELDS NEEDED FOR HEADER PRINTOUT
```

```
EVALUATE MOCFIN-PARAMETER
 WHEN MQIACF-OBJECT-TYPE
   EVALUATE MQCFIN-VALUE
     WHEN MOOT-CHANNEL
                        TO WEH1-OBJECTTYPE
       MOVE 'CHANNEL'
     WHEN MQOT-NAMELIST
       MOVE 'NAMELIST' TO WEH1-OBJECTTYPE
     WHEN MQOT-PROCESS
       MOVE 'PROCESS'
                       TO WEH1-OBJECTTYPE
     WHEN MOOT-O
       MOVE 'QUEUE'
                        TO WEH1-OBJECTTYPE
     WHEN MQOT-STORAGE-CLASS
       MOVE 'STGCLASS' TO WEH1-OBJECTTYPE
     WHEN MOOT-O-MGR
       MOVE 'QMGR'
                        TO WEH1-OBJECTTYPE
     WHEN MQOT-AUTH-INFO
       MOVE 'AUTHINFO' TO WEH1-OBJECTTYPE
     WHEN MQOT-CF-STRUC
        MOVE 'CFSTRUCT' TO WEH1-OBJECTTYPE
     WHEN OTHER
       MOVE '??UNKNOWN' TO WEH1-OBJECTTYPE
   END-EVALUATE
 WHEN MQIA-QSG-DISP
   EVALUATE MQCFIN-VALUE
     WHEN MOOSGD-O-MGR
       MOVE 'QMGR'
                        TO WEH1-DISP
     WHEN MQQSGD-SHARED
       MOVE 'SHARED'
                       TO WEH1-DISP
     WHEN MQQSGD-GROUP
                       TO WEH1-DISP
       MOVE 'GROUP'
     WHEN MOOSGD-COPY
       MOVE 'COPY'
                       TO WEH1-DISP
     WHEN OTHER
       MOVE '??UNKNOWN' TO WEH1-DISP
   END-EVALUATE
 WHEN MOIACF-EVENT-ORIGIN
   EVALUATE MQCFIN-VALUE
     WHEN MQEVO-CONSOLE
       MOVE
              'BY CONSOLE ' TO WEH1-HOW
     WHEN MQEVO-INIT
       MOVF
               'BY INPUT DATA SET ' TO WEH1-HOW
     WHEN MQEVO-MSG
               'BY SYSTEM.COMMAND.Q ' TO WEH1-HOW
       MOVE
     WHEN MQEVO-MQSET
              'BY MQSET CALL
                                   ' TO WEH1-HOW
       MOVE
     WHEN MQEVO-INTERNAL
               'BY QMGR INTERNALY ' TO WEH1-HOW
       MOVE
     WHEN MQEVO-OTHER
       MOVE
              'BY OTHERS
                                ' TO WEH1-HOW
     WHEN OTHER
```

```
MOVE '?|? UNKNOWN VALUE ' TO WEH1-HOW
         END-EVALUATE
     END-EVALUATE.
* CHECK INTERNAL PROGRAM TABLE FOR ATTRIBUTE
     PERFORM WITH TEST BEFORE VARYING J FROM 1 BY 1 UNTIL
         J > AI-NUMBER OR AI-ID(I, J) = MQCFIN-PARAMETER
     END-PERFORM.
* ATTRIBUTE FOUND, SO PUT IT INTO TABLE
     IF AI-ID(I, J) = MQCFIN-PARAMETER THEN
             MQCFIN-VALUE TO AI-VALUE (I, J)
       MOVE
       SET
              AI-SET(I, J) TO TRUE
       PERFORM EXPLAIN-NUMBER
    FLSF
* ATTRIBUTE NOT FOUND
        MOVE
              MQCFIN-PARAMETER TO W-ERROR-11-NUM
       MOVE
               SPACES
                                 TO W-SYSPRINT-DATA
        STRING '||| UNKNOWN NUMERIC PARAMETER ' W-ERROR-11
                DELIMITED BY SIZE INTO W-SYSPRINT-DATA
        PERFORM PRINT-LINE
    END-IF.
* SKIP OVER PROCESSED ENTRY
     ADD MOCFIN-STRUCLENGTH TO DATA-PTR-NUM.
 GET-INTEGER-ATTRIBUTE-END.
    EXIT.
 ATTR-INTEGER-END.
    EXIT.
    EJECT
* CHECK WHAT ATTRIBUTE DETAIL LEVEL WAS REQUIRED FOR OUTPUT
 OBJECT-DETAILS SECTION.
* CHECK IF DETAILS SHOULD BE PRINTED
     IF (OBJECT-CHANGE)
                                        0R
        (OBJECT-REFRESH AND REF-DET-ON) OR
        (OBJECT-CREATE AND CRE-DET-ON) OR
        (OBJECT-DELETE AND DEL-DET-ON) OR
        (PRINT-ATTRIBUTE-1)
                                        ΩR
                                       THEN
        (PRINT-ATTRIBUTE-2)
* OKAY, PRINT THE DETAILS
      MOVE
              1 TO I
      MOVE
              2 T0 K
       PERFORM DO-OBJECT-DETAILS-INTEGER VARYING J FROM 1 BY 1
                                         UNTIL J > AI-NUMBER
       PERFORM DO-OBJECT-DETAILS-STRING
                                        VARYING J FROM 1 BY 1
                                         UNTIL J > AS-NUMBER
       PERFORM DO-OBJECT-DETAILS-SLIST
                                         VARYING J FROM 1 BY 1
                                         UNTIL J > ASL-NUMBER
    END-IF.
 OBJECT-DETAILS-END.
    EXIT.
    FJFCT
* GO FOR INTEGER OBJECT DETAILS
```

```
DO-OBJECT-DETAILS-INTEGER SECTION.
* CHECK INTEGER ATTRIBUTE 1, IF NOT SET THEN DO NOT PRINT
     IF (NOT AI-SET(I, J)) OR
* PRINT ONLY INTEGER ATTRIBUTE 2 REQUESTED - SO DON'T PRINT
        (PRINT-ATTRIBUTE-2) OR
 OBJECT WAS CHANGED, AND NO DETAILS REQUESTED AND ATTRIBUTES
* ARE EQUAL) - SO DON'T PRINT
        (OBJECT-CHANGE AND NOT ALT-DET-ON AND
         AI-VALUE(I, J) = AI-VALUE(K, J)) THEN
       NEXT SENTENCE
     FLSF
* ABOVE CONDITIONS DO NOT MATCH, SO PRINT DETAILS FOR
* INTEGER ATTRIBUTE 1
       PERFORM DO-OBJECT-DETAILS-INTEGER1
     END-IF.
* CHECK INTEGER ATTRIBUTE 2, IF NOT SET THEN DO NOT PRINT
     IF (NOT AI-SET(K, J)) OR
* PRINT ONLY INTEGER ATTRIBUTE 1 REQUESTED - SO DON'T PRINT
        (PRINT-ATTRIBUTE-1) OR
* OBJECT CHANGED BUT ATTRIBUTES MATCH - SO DON'T PRINT
        (OBJECT-CHANGE AND
         AI-VALUE(I, J) = AI-VALUE(K, J)) THEN
       NEXT SENTENCE
     ELSE
* ABOVE CONDITIONS DO NOT MATCH. SO PRINT DETAILS FOR
* INTEGER ATTRIBUTE 2
       PERFORM DO-OBJECT-DETAILS-INTEGER2
     END-IF.
 DO-OBJECT-DETAILS-INTEGER-END.
     FXIT.
* PRINT DETAILS FOR THIS INTEGER ATTRIBUTE 1
 DO-OBJECT-DETAILS-INTEGER1 SECTION.
    MOVE AI-EXP (I, J)
                                      TO WED1-DESC.
             W-EVENT-DETAIL-1 TO W-SYSPRINT-DATA.
     PERFORM PRINT-LINE.
 DO-OBJECT-DETAILS-INTEGER1-END.
     EXIT.
* PRINT DETAILS FOR THIS INTEGER ATTRIBUTE 2
 DO-OBJECT-DETAILS-INTEGER2 SECTION.
    MOVE
            AI-EXP (K, J)
                                      TO WED2-DESC.
             W-EVENT-DETAIL-2 TO W-SYSPRINT-DATA.
     MOVF
     PERFORM PRINT-LINE.
 DO-OBJECT-DETAILS-INTEGER2-END.
     EXIT.
     EJECT
* GO FOR STRING OBJECT DETAILS
```

* PRINT ONLY STRING ATTRIBUTE 2 REQUESTED - SO DON NOT PRINT

* CHECK STRING ATTRIBUTE 1, IF NOT SET THEN DO NOT PRINT

DO-OBJECT-DETAILS-STRING SECTION.

IF (NOT AS-SET(I, J)) OR

```
(PRINT-ATTRIBUTE-2) OR
* OBJECT WAS CHANGED, AND NO DETAILS REQUESTED AND ATTRIBUTES
 ARE EQUAL - SO DO NOT PRINT
        (OBJECT-CHANGE AND NOT ALT-DET-ON AND
         AS-VALUE(I, J) = AS-VALUE(K, J)) OR
* DO NOT HANDLE ALTERATION AND CREATION DATE/TIME AS
* CHANGED ATTRIBUTES
        (OBJECT-CHANGE AND NOT ALT-DET-ON AND (
        (AS-ID(I, J) = MQCA-ALTERATION-DATE OR
         AS-ID(I, J) = MQCA-ALTERATION-TIME OR
         AS-ID(I, J) = MQCA-CREATION-DATE OR
         AS-ID(I, J) = MQCA-CREATION-TIME))) THEN
      NEXT SENTENCE
    ELSE
* ABOVE CONDITIONS DO NOT MATCH, SO PRINT DETAILS FOR
* STRING ATTRIBUTE 1
       PERFORM DO-OBJECT-DETAILS-STRING1
     END-IF.
* CHECK STRING ATTRIBUTE 2 - IF NOT SET THEN DO NOT PRINT
     IF (NOT AS-SET(K, J)) OR
* PRINT ONLY STRING ATTRIBUTE 1 REQUESTED - SO DO NOT PRINT
        (PRINT-ATTRIBUTE-1) OR
* OBJECT CHANGED BUT ATTRIBUTES MATCH - SO DO NOT PRINT
        (OBJECT-CHANGE AND
        AS-VALUE(I, J) = AS-VALUE(K, J)) OR
* DO NOT HANDLE ALTERATION AND CREATION DATE/TIME AS
* CHANGED ATTRIBUTES
        (OBJECT-CHANGE AND NOT ALT-DET-ON AND (
        (AS-ID(K, J) = MQCA-ALTERATION-DATE OR
         AS-ID(K, J) = MQCA-ALTERATION-TIME OR
         AS-ID(K, J) = MOCA-CREATION-DATE OR
         AS-ID(K, J) = MQCA-CREATION-TIME))) THEN
      NEXT SENTENCE
    ELSE
* ABOVE CONDITIONS DO NOT MATCH, SO PRINT DETAILS FOR
* STRING ATTRIBUTE 2
       PERFORM DO-OBJECT-DETAILS-STRING2
    END-IF.
 DO-OBJECT-DETAILS-STRING-END.
    EXIT.
* PRINT DETAILS FOR STRING ATTRIBUTE 1
 DO-OBJECT-DETAILS-STRING1 SECTION.
    MOVE
            SPACES
                            TO WED1-DESC.
* FIND OUT ABOUT END OF STRING
           AS-VALUE(I, J) TO STRING256.
     MOVE
     PERFORM FIND-END-OF-STRING.
     STRING AS-DESC (I, J) '(' DELIMITED BY SPACE
             AS-VALUE (I, J)(1:S2) DELIMITED BY SIZE
             ')'
                                   DELIMITED BY SPACE
             INTO WED1-DESC.
```

```
W-EVENT-DETAIL-1 TO W-SYSPRINT-DATA.
     PERFORM PRINT-LINE.
 DO-OBJECT-DETAILS-STRING1-END.
* PRINT DETAILS FOR STRING ATTRIBUTE 2
 DO-OBJECT-DETAILS-STRING2 SECTION.
     MOVE
             SPACES
                            TO WED2-DESC.
* FIND OUT ABOUT END OF STRING
            AS-VALUE(K, J) TO STRING256.
     PERFORM FIND-END-OF-STRING.
     STRING AS-DESC (K, J) '('
                                   DELIMITED BY SPACE
             AS-VALUE (K, J)(1:S2) DELIMITED BY SIZE
             ')'
                                   DELIMITED BY SPACE
             INTO WED2-DESC.
             W-EVENT-DETAIL-2 TO W-SYSPRINT-DATA.
     MOVE
     PERFORM PRINT-LINE.
 DO-OBJECT-DETAILS-STRING2-END.
     EXIT.
     FJFCT
* GO FOR STRINGLIST OBJECT DETAILS
 DO-OBJECT-DETAILS-SLIST SECTION.
* CHECK STRINGLIST ATTRIBUTE 1 - IF NOT SET THEN DO NOT PRINT
     IF (NOT ASL-SET(I, J)) OR
* PRINT ONLY ATTRIBUTE 2 REQUESTED - SO DON NOT PRINT
        (PRINT-ATTRIBUTE-2) OR
* OBJECT WAS CHANGED, AND NO DETAILS REQUESTED AND ATTRIBUTES
 ARE EQUAL - SO DO NOT PRINT
        (OBJECT-CHANGE AND NOT ALT-DET-ON AND
         ASL-VALUE1(I, J) = ASL-VALUE1(K, J)) THEN
       NEXT SENTENCE
     FLSF
* ABOVE CONDITIONS DO NOT MATCH, SO PRINT DETAILS FOR
* STRINGLIST ATTRIBUTE 1
       PERFORM DO-OBJECT-DETAILS-SLIST1
     END-IF.
* CHECK STRINGLIST ATTRIBUTE 2 - IF NOT SET THEN DO NOT PRINT
     IF (NOT ASL-SET(K, J)) OR
* PRINT ONLY STRINGLIST ATTRIBUTE 1 REQUESTED - SO DO NOT PRINT
        (PRINT-ATTRIBUTE-1) OR
* OBJECT CHANGED BUT ATTRIBUTES MATCH - SO DO NOT PRINT
        (OBJECT-CHANGE AND
         ASL-VALUE1(I, J) = ASL-VALUE1(K, J)) THEN
       NEXT SENTENCE
     ELSE
* ABOVE CONDITIONS DO NOT MATCH, SO PRINT DETAILS FOR
* STRINGLIST ATTRIBUTE 2
       PERFORM DO-OBJECT-DETAILS-SLIST2
     END-IF.
 DO-OBJECT-DETAILS-SLIST-END.
    EXIT.
```

```
EJECT
* PRINT STRINGLIST ATTRIBUTE 1
* IF STRINGLIST ELEMENTS CONTAIN BLANKS THEY WILL BE TRUNCATED
* BY THE "STRING... DELIMITED BY SPACE" COMMAND.
* IF SO, THE "FIND-END-OF-STRING" USED FOR STRINGS HAS TO BE
* USED HERE (CURRENTLY WE USE JUST THE STRING COMMAND)
 DO-OBJECT-DETAILS-SLIST1 SECTION.
    MOVE SPACES TO WED1-DESC.
     IF ASL-COUNT (I, J) = 1 THEN
      STRING ASL-DESC (I, J) '(' ASL-VALUE (I, J, 1) ')'
                    DELIMITED BY SPACE INTO WED1-DESC
      MOVE
              W-EVENT-DETAIL-1 TO W-SYSPRINT-DATA
      PERFORM PRINT-LINE
    ELSE
* FIRST ITEM IN LIST
      STRING ASL-DESC (I, J) '(' ASL-VALUE (I, J, 1) ','
                    DELIMITED BY SPACE INTO WED1-DESC
      MOVE
              W-EVENT-DETAIL-1 TO
                                           W-SYSPRINT-DATA
      PERFORM PRINT-LINE
* SECOND ITEM TO N-1 ITEM
      PERFORM VARYING L FROM 2 BY 1 UNTIL L = ASL-COUNT(I, J)
        MOVF
               SPACES
                                         TO WED1-DESC
        STRING ASL-VALUE (I, J, L) ','
                      DELIMITED BY SPACE INTO WED1-DESC
        MOVF
                W-FVFNT-DFTAIL-1 TO
                                            W-SYSPRINT-DATA
        PERFORM PRINT-LINE
      END-PERFORM
* LAST ITEM IN LIST
      MOVE SPACES
                                       T0
                                            WED1-DESC
      STRING ASL-VALUE (I, J, L) ')'
                    DELIMITED BY SPACE INTO WED1-DESC
              W-EVENT-DETAIL-1 TO
      MOVE
                                           W-SYSPRINT-DATA
      PERFORM PRINT-LINE
    END-IF.
 DO-OBJECT-DETAILS-SLIST1-END.
    EXIT.
* PRINT STRINGLIST ATTRIBUTE 2
 DO-OBJECT-DETAILS-SLIST2 SECTION.
    MOVE SPACES TO WED2-DESC.
     IF ASL-COUNT (K, J) = 1 THEN
      STRING ASL-DESC (K, J) '(' ASL-VALUE (K, J, 1) ')'
                    DELIMITED BY SPACE INTO WED2-DESC
      MOVE
              W-EVENT-DETAIL-2 TO
                                          W-SYSPRINT-DATA
      PERFORM PRINT-LINE
    ELSE
* FIRST ITEM IN LIST
      STRING ASL-DESC (K, J) '(' ASL-VALUE (K, J, 1) ','
                    DELIMITED BY SPACE INTO WED2-DESC
      MOVF
              W-EVENT-DETAIL-2 TO
                                           W-SYSPRINT-DATA
```

PERFORM PRINT-LINE

```
* SECOND ITEM TO N-1 ITEM
       PERFORM VARYING L FROM 2 BY 1 UNTIL L = ASL-COUNT(K, J)
         MOVF
                 SPACES
                                          T0
                                               WED2-DESC
         STRING ASL-VALUE (K, J, L) ','
                       DELIMITED BY SPACE INTO WED2-DESC
         MOVE
                 W-EVENT-DETAIL-2 TO
                                               W-SYSPRINT-DATA
         PERFORM PRINT-LINE
       END-PERFORM
* LAST ITEM IN LIST
       MOVE
              SPACES
                                        T0
                                             WED2-DESC
       STRING ASL-VALUE (K, J, L) ')'
                     DELIMITED BY SPACE INTO WED2-DESC
               W-EVENT-DETAIL-2 TO
       MOVE
                                             W-SYSPRINT-DATA
       PERFORM PRINT-LINE
     END-IF.
 DO-OBJECT-DETAILS-SLIST2-END.
     EXIT.
     EJECT
* GET PROPER CHARACTER DESCRIPTION FOR INTEGER ATTRIBUTE
 EXPLAIN-NUMBER SECTION.
     MOVE SPACES TO AI-EXP (I, J).
     EVALUATE MQCFIN-PARAMETER
       WHEN MQIA-AUTH-INFO-TYPE
* MQIAT-CRL-LDAP DOES NOT EXIST IN COPY BOOKS
*
         EVALUATE MOCFIN-VALUE
*
           WHEN MQIAT-CRL-LDAP
             MOVE 'AUTHTYPE(CRLLDAP)' TO AI-EXP (I, J)
*
           WHEN OTHER
             MOVE '|| AUTHTYPE(UNKNOWN)' TO AI-EXP (I, J)
         END-EVALUATE
       WHEN MOIA-CF-LEVEL
         PERFORM EXP-NUMBER
       WHEN MQIA-CF-RECOVER
          PERFORM YES-NO
       WHEN MQIACH-CHANNEL-TYPE
         EVALUATE MOCFIN-VALUE
           WHEN MQCHT-SENDER
             MOVE 'SDR'
                             TO WRK-OTHER
           WHEN MQCHT-SERVER
             MOVE 'SVR'
                            TO WRK-OTHER
           WHEN MQCHT-RECEIVER
             MOVE 'RCVR'
                            TO WRK-OTHER
           WHEN MQCHT-REQUESTER
             MOVE 'RQSTR'
                            TO WRK-OTHER
           WHEN MQCHT-SVRCONN
             MOVE 'SVRCONN' TO WRK-OTHER
           WHEN MOCHT-CLNTCONN
             MOVE 'CLNTCONN' TO WRK-OTHER
           WHEN MQCHT-CLUSRCVR
             MOVE 'CLUSRCVR' TO WRK-OTHER
```

```
WHEN MOCHT-CLUSSDR
     MOVE 'CLUSSDR' TO WRK-OTHER
   WHEN OTHER
     MOVE '?|?'
                      TO WRK-OTHER
 END-EVALUATE
 PERFORM STRING-OTHER
WHEN MQIACH-XMIT-PROTOCOL-TYPE
 EVALUATE MQCFIN-VALUE
   WHEN MOXPT-LU62
     MOVE 'LU62'
                     TO WRK-OTHER
   WHEN MQXPT-TCP
     MOVE 'TCP'
                     TO WRK-OTHER
   WHEN MQXPT-NETBIOS
     MOVE 'NETBIOS' TO WRK-OTHER
   WHEN MQXPT-SPX
     MOVE 'SPX'
                     TO WRK-OTHER
   WHEN OTHER
     MOVE '?|?'
                    TO WRK-OTHER
 END-EVALUATE
 PERFORM STRING-OTHER
WHEN MQIACH-BATCH-SIZE
 PERFORM EXP-NUMBER
WHEN MQIACH-DISC-INTERVAL
 PERFORM EXP-NUMBER
WHEN MOIACH-SHORT-RETRY
 PERFORM EXP-NUMBER
WHEN MQIACH-SHORT-TIMER
 PERFORM EXP-NUMBER
WHEN MQIACH-LONG-RETRY
  PERFORM EXP-NUMBER
WHEN MOIACH-LONG-TIMER
 PERFORM EXP-NUMBER
WHEN MQIACH-DATA-CONVERSION
  EVALUATE MQCFIN-VALUE
    WHEN MQCDC-NO-SENDER-CONVERSION
     MOVE 'NO' TO WRK-OTHER
    WHEN MQCDC-SENDER-CONVERSION
     MOVE 'YES' TO WRK-OTHER
   WHEN OTHER
     MOVE '?|?' TO WRK-OTHER
 END-EVALUATE
  PERFORM STRING-OTHER
WHEN MQIACH-PUT-AUTHORITY
  EVALUATE MQCFIN-VALUE
   WHEN MQPA-DEFAULT
     MOVE 'DEF
                                ' TO WRK-OTHER
   WHEN MOPA-CONTEXT
     MOVE 'CTX
                                ' TO WRK-OTHER
   WHEN MQPA-ALTERNATE-OR-MCA
                                ' TO WRK-OTHER
     MOVE 'MCA
```

```
WHEN MOPA-ONLY-MCA
                               ' TO WRK-OTHER
     MOVE 'ONLYMCA
   WHEN OTHER
     MOVE '?!?' TO WRK-OTHER
  END-EVALUATE
  PERFORM STRING-OTHER
WHEN MQIACH-SEQUENCE-NUMBER-WRAP
  PERFORM EXP-NUMBER
WHEN MOIACH-MAX-MSG-LENGTH
  PERFORM EXP-NUMBER
WHEN MOIACH-MCA-TYPE
  EVALUATE MQCFIN-VALUE
   WHEN MQMCAT-PROCESS
     MOVE 'PROCESS
                                ' TO WRK-OTHER
   WHEN MQMCAT-THREAD
     MOVE 'THREAD
                                ' TO WRK-OTHER
   WHEN OTHER
     MOVE '?|?' TO WRK-OTHER
  END-EVALUATE
  PERFORM STRING-OTHER
WHEN MQIACH-BATCH-INTERVAL
  PERFORM EXP-NUMBER
WHEN MQIACH-HB-INTERVAL
  PERFORM EXP-NUMBER
WHEN MOIACH-NPM-SPEED
  EVALUATE MQCFIN-VALUE
   WHEN MQNPMS-NORMAL
     MOVE 'NORMAL
                                ' TO WRK-OTHER
   WHEN MQNPMS-FAST
                                ' TO WRK-OTHER
     MOVE 'FAST
   WHEN OTHER
     MOVE '?|?' TO WRK-OTHER
  END-EVALUATE
  PERFORM STRING-OTHER
WHEN MQIACH-NETWORK-PRIORITY
  PERFORM EXP-NUMBER
WHEN MQIACH-BATCH-HB
  PERFORM EXP-NUMBER
WHEN MQIACH-KEEP-ALIVE-INTERVAL
  PERFORM EXP-NUMBER
WHEN MQIACH-SSL-CLIENT-AUTH
  EVALUATE MQCFIN-VALUE
   WHEN MQSCA-REQUIRED
                               ' TO WRK-OTHER
     MOVE 'REQUIRED
   WHEN MQSCA-OPTIONAL
     MOVE 'OPTIONAL
                               ' TO WRK-OTHER
   WHEN OTHER
     MOVE '?|?' TO WRK-OTHER
  END-EVALUATE
  PERFORM STRING-OTHER
```

```
WHEN MOIA-NAMELIST-TYPE
* VALUES NOT SPECIFIED IN COPY BOOK, HAD TO FIND OUT MYSELF
        EVALUATE MQCFIN-VALUE
          WHEN Ø
            MOVE 'NONE
                                     ' TO WRK-OTHER
          WHEN 1
                                      ' TO WRK-OTHER
            MOVE 'QUEUE
          WHEN 2
            MOVE 'CLUSTER
                                      ' TO WRK-OTHER
          WHEN 3
                                     ' TO WRK-OTHER
            MOVE 'AUTHINFO
          WHEN OTHER
            MOVE '?|?' TO WRK-OTHER
        END-EVALUATE
        PERFORM STRING-OTHER
       WHEN MOIA-NAME-COUNT
         PERFORM EXP-NUMBER
       WHEN MQIA-APPL-TYPE
         EVALUATE MQCFIN-VALUE
          WHEN MOAT-CICS
            MOVE 'CICS
                                      ' TO WRK-OTHER
          WHEN MOAT-DEFAULT
            MOVE 'DEF
                                      ' TO WRK-OTHER
          WHEN MQAT-DOS
            MOVE 'DOS
                                     ' TO WRK-OTHER
          WHEN MQAT-IMS
            MOVE 'IMS
                                      ' TO WRK-OTHER
          WHEN MOAT-MVS
            MOVE 'MVS
                                      ' TO WRK-OTHER
          WHEN MQAT-NOTES-AGENT
            MOVE 'NOTESAGENT
                                      ' TO WRK-OTHER
          WHEN MQAT-NSK
            MOVE 'NSK
                                      ' TO WRK-OTHER
          WHEN MQAT-VMS
                                      ' TO WRK-OTHER
            MOVE 'VMS
          WHEN MQAT-OS2
                                      ' TO WRK-OTHER
            MOVE 'OS2
          WHEN MQAT-0S4ØØ
            MOVE '0S499
                                      ' TO WRK-OTHER
          WHEN MQAT-UNIX
            MOVE 'UNIX
                                     ' TO WRK-OTHER
          WHEN MQAT-WINDOWS
                                     ' TO WRK-OTHER
            MOVE 'WINDOWS
          WHEN MQAT-WINDOWS-NT
            MOVE 'WINDOWSNT
                                     ' TO WRK-OTHER
* THERE ARE STILL OTHER MQAT-* IN SCSQCOBC
          WHEN OTHER
            MOVE '?|?' TO WRK-OTHER
        END-EVALUATE
        PERFORM STRING-OTHER
```

```
WHEN MOIA-O-TYPE
  EVALUATE MQCFIN-VALUE
   WHEN MQQT-ALIAS
                                ' TO WRK-OTHER
      MOVE 'QALIAS
   WHEN MQQT-LOCAL
                                 ' TO WRK-OTHER
     MOVE 'QLOCAL
   WHEN MQQT-REMOTE
     MOVE 'QREMOTE
                                 ' TO WRK-OTHER
   WHEN MOOT-MODEL
     MOVE 'QMODEL
                                ' TO WRK-OTHER
   WHEN OTHER
     MOVE '?|?' TO WRK-OTHER
  END-EVALUATE
  PERFORM STRING-OTHER
WHEN MQIA-INHIBIT-GET
  EVALUATE MQCFIN-VALUE
    WHEN MOOA-GET-ALLOWED
     MOVE 'ENABLED
                                 ' TO WRK-OTHER
    WHEN MQQA-GET-INHIBITED
                                ' TO WRK-OTHER
     MOVE 'DISABLED
   WHEN OTHER
     MOVE '?|?' TO WRK-OTHER
  END-EVALUATE
  PERFORM STRING-OTHER
WHEN MOIA-INHIBIT-PUT
  EVALUATE MQCFIN-VALUE
    WHEN MQQA-PUT-ALLOWED
     MOVE 'ENABLED
                                 ' TO WRK-OTHER
    WHEN MQQA-PUT-INHIBITED
                                 ' TO WRK-OTHER
     MOVE 'DISABLED
   WHEN OTHER
     MOVE '?|?' TO WRK-OTHER
  END-EVALUATE
  PERFORM STRING-OTHER
WHEN MQIA-DEF-PRIORITY
  PERFORM EXP-NUMBER
WHEN MQIA-DEF-PERSISTENCE
  EVALUATE MQCFIN-VALUE
    WHEN MQPER-PERSISTENT
     MOVE 'YES
                                 ' TO WRK-OTHER
    WHEN MQPER-NOT-PERSISTENT
                                 ' TO WRK-OTHER
      MOVE 'NO
   WHEN OTHER
     MOVE '?|?' TO WRK-OTHER
  END-EVALUATE
  PERFORM STRING-OTHER
WHEN MOIA-MAX-O-DEPTH
  PERFORM EXP-NUMBER
WHEN MQIA-MAX-MSG-LENGTH
  PERFORM EXP-NUMBER
```

```
WHEN MOIA-BACKOUT-THRESHOLD
 PERFORM EXP-NUMBER
WHEN MQIA-SHAREABILITY
 EVALUATE MOCFIN-VALUE
   WHEN MQQA-SHAREABLE
                                ' TO WRK-OTHER
     MOVE 'YES
   WHEN MQQA-NOT-SHAREABLE
     MOVE 'NO
                               ' TO WRK-OTHER
   WHEN OTHER
     MOVE '?|?' TO WRK-OTHER
 END-EVALUATE
 PERFORM STRING-OTHER
WHEN MQIA-DEF-INPUT-OPEN-OPTION
  EVALUATE MOCFIN-VALUE
   WHEN MQOO-INPUT-EXCLUSIVE
                                ' TO WRK-OTHER
     MOVE 'EXCL
   WHEN MOOO-INPUT-SHARED
     MOVE 'SHARED
                                ' TO WRK-OTHER
   WHEN OTHER
     MOVE '?|?' TO WRK-OTHER
 END-EVALUATE
 PERFORM STRING-OTHER
WHEN MQIA-HARDEN-GET-BACKOUT
 EVALUATE MQCFIN-VALUE
    WHEN MOOA-BACKOUT-HARDENED
                               ' TO AI-EXP (I, J)
     MOVE 'HARDENBO
   WHEN MQQA-BACKOUT-NOT-HARDENED
                               ' TO AI-EXP (I, J)
     MOVE 'NOHARDENBO
   WHEN OTHER
     MOVE 'HARDENBO(?|?|?) ' TO AI-EXP (I, J)
 END-EVALUATE
WHEN MQIA-MSG-DELIVERY-SEQUENCE
 EVALUATE MQCFIN-VALUE
   WHEN MQMDS-PRIORITY
     MOVE 'PRIORITY
                               ' TO WRK-OTHER
   WHEN MQMDS-FIFO
                               ' TO WRK-OTHER
     MOVE 'FIFO
   WHEN OTHER
     MOVE '?|?' TO WRK-OTHER
 END-EVALUATE
 PERFORM STRING-OTHER
WHEN MQIA-RETENTION-INTERVAL
  PERFORM EXP-NUMBER
WHEN MQIA-DEFINITION-TYPE
 EVALUATE MQCFIN-VALUE
   WHEN MQQDT-PREDEFINED
                              ' TO WRK-OTHER
     MOVE 'PREDEFINED
    WHEN MQQDT-PERMANENT-DYNAMIC
      MOVE 'PERMANANT DYNAMIC ' TO WRK-OTHER
   WHEN MQQDT-SHARED-DYNAMIC
```

```
MOVE 'SHARED DYNAMIC
                                ' TO WRK-OTHER
    WHEN MQQDT-PREDEFINED
                                ' TO WRK-OTHER
     MOVE 'PREDEFINED
    WHEN OTHER
     MOVE '?|?' TO WRK-OTHER
  END-EVALUATE
  PERFORM STRING-OTHER
WHEN MQIA-USAGE
  EVALUATE MOCFIN-VALUE
    WHEN MOUS-NORMAL
                                ' TO WRK-OTHER
      MOVE 'NORMAL
    WHEN MQUS-TRANSMISSION
     MOVE 'XMITQ
                                 ' TO WRK-OTHER
    WHEN MOODT-SHARED-DYNAMIC
      MOVE 'SHARED DYNAMIC
                                ' TO WRK-OTHER
    WHEN MQQDT-PREDEFINED
     MOVE 'PREDEFINED
                                ' TO WRK-OTHER
    WHEN OTHER
     MOVE '?|?' TO WRK-OTHER
  END-EVALUATE
  PERFORM STRING-OTHER
WHEN MQIA-TRIGGER-CONTROL
  EVALUATE MQCFIN-VALUE
   WHEN MQTC-OFF
                                ' TO AI-EXP (I, J)
     MOVE 'NOTRIGGER
    WHEN MQTC-ON
     MOVE 'TRIGGER
                                ' TO AI-EXP (I, J)
    WHEN OTHER
      MOVE 'TRIGGER(?|?|?|?) ' TO AI-EXP (I, J)
  END-EVALUATE
WHEN MOIA-TRIGGER-TYPE
  EVALUATE MQCFIN-VALUE
   WHEN MQTT-NONE
     MOVE 'NONE
                                ' TO WRK-OTHER
    WHEN MQTT-FIRST
     MOVE 'FIRST
                                ' TO WRK-OTHER
    WHEN MQTT-EVERY
     MOVE 'EVERY
                                 ' TO WRK-OTHER
   WHEN MQTT-DEPTH
                                ' TO WRK-OTHER
     MOVE 'DEPTH
    WHEN OTHER
      MOVE '?|?' TO WRK-OTHER
  END-EVALUATE
  PERFORM STRING-OTHER
WHEN MQIA-TRIGGER-MSG-PRIORITY
  PERFORM EXP-NUMBER
WHEN MOIA-TRIGGER-DEPTH
  PERFORM EXP-NUMBER
WHEN MQIA-Q-DEPTH-HIGH-LIMIT
  PERFORM EXP-NUMBER
```

```
WHEN MOIA-O-DEPTH-LOW-LIMIT
 PERFORM EXP-NUMBER
WHEN MQIA-Q-SERVICE-INTERVAL
  PERFORM EXP-NUMBER
WHEN MQIA-DEF-BIND
 EVALUATE MQCFIN-VALUE
   WHEN MQBND-BIND-ON-OPEN
     MOVE 'OPEN
                                 ' TO WRK-OTHER
    WHEN MOBND-BIND-NOT-FIXED
     MOVE 'NOTFIXED
                                ' TO WRK-OTHER
   WHEN OTHER
     MOVE '?|?' TO WRK-OTHER
 END-EVALUATE
 PERFORM STRING-OTHER
WHEN MQIA-INDEX-TYPE
  EVALUATE MQCFIN-VALUE
   WHEN MOIT-NONE
     MOVE 'NONE
                                 ' TO WRK-OTHER
   WHEN MQIT-MSG-ID
     MOVE 'MSGID
                                 ' TO WRK-OTHER
   WHEN MQIT-CORREL-ID
     MOVE 'CORRELID
                                 ' TO WRK-OTHER
   WHEN MQIT-MSG-TOKEN
                                 ' TO WRK-OTHER
     MOVE 'GROUPID
   WHEN MQIT-GROUP-ID
     MOVE 'MSGTOKEN
                                 ' TO WRK-OTHER
   WHEN OTHER
     MOVE '?!?' TO WRK-OTHER
 END-EVALUATE
 PERFORM STRING-OTHER
WHEN MOIA-PLATFORM
 PERFORM EXP-NUMBER
WHEN MQIA-COMMAND-LEVEL
 PERFORM EXP-NUMBER
WHEN MQIA-CPI-LEVEL
 PERFORM EXP-NUMBER
WHEN MQIA-IGQ-PUT-AUTHORITY
  EVALUATE MQCFIN-VALUE
   WHEN MQIGQPA-DEFAULT
     MOVE 'DEF
                                 ' TO WRK-OTHER
   WHEN MQIGQPA-CONTEXT
      MOVE 'CTX
                                 ' TO WRK-OTHER
   WHEN MQIGQPA-ONLY-IGQ
                                ' TO WRK-OTHER
     MOVE 'ONLYIGQ
    WHEN MQIGQPA-ALTERNATE-OR-IGQ
     MOVE 'ALTIGQ
                                ' TO WRK-OTHER
   WHEN OTHER
     MOVE '?|?' TO WRK-OTHER
 END-EVALUATE
  PERFORM STRING-OTHER
```

```
WHEN MOIA-INTRA-GROUP-QUEUING
 EVALUATE MQCFIN-VALUE
   WHEN YES-VALUE
                               ' TO WRK-OTHER
     MOVE 'ENABLED
   WHEN NO-VALUE
     MOVE 'DISABLED
                                ' TO WRK-OTHER
   WHEN OTHER
     MOVE '?|?' TO WRK-OTHER
 END-EVALUATE
 PERFORM STRING-OTHER
WHEN MQIA-EXPIRY-INTERVAL
 PERFORM EXP-NUMBER
WHEN MQIA-SSL-TASKS
 PERFORM EXP-NUMBER
WHEN MQIA-CONFIGURATION-EVENT
 EVALUATE MQCFIN-VALUE
   WHEN MOEVR-ENABLED
     MOVE 'ENABLED
                                ' TO WRK-OTHER
   WHEN MQEVR-DISABLED
                               ' TO WRK-OTHER
     MOVE 'DISABLED
   WHEN OTHER
     MOVE '?|?' TO WRK-OTHER
 END-EVALUATE
 PERFORM STRING-OTHER
WHEN MOIA-TRIGGER-INTERVAL
 PERFORM EXP-NUMBER
WHEN MQIA-MAX-PRIORITY
 PERFORM EXP-NUMBER
WHEN MQIA-CODED-CHAR-SET-ID
 PERFORM EXP-NUMBER
WHEN MOIA-MAX-HANDLES
 PERFORM EXP-NUMBER
WHEN MQIA-MAX-UNCOMMITTED-MSGS
 PERFORM EXP-NUMBER
WHEN MQIA-SYNCPOINT
 PERFORM EXP-NUMBER
WHEN MQIA-AUTHORITY-EVENT
 EVALUATE MQCFIN-VALUE
   WHEN MQEVR-ENABLED
     MOVE 'ENABLED
                                ' TO WRK-OTHER
   WHEN MQEVR-DISABLED
                                ' TO WRK-OTHER
     MOVE 'DISABLED
   WHEN OTHER
     MOVE '?|?' TO WRK-OTHER
 END-EVALUATE
 PERFORM STRING-OTHER
WHEN MOIA-INHIBIT-EVENT
 EVALUATE MQCFIN-VALUE
   WHEN MQEVR-ENABLED
                                ' TO WRK-OTHER
     MOVE 'ENABLED
```

```
WHEN MOEVR-DISABLED
                           ' TO WRK-OTHER
     MOVE 'DISABLED
   WHEN OTHER
     MOVE '?!?' TO WRK-OTHER
 END-EVALUATE
 PERFORM STRING-OTHER
WHEN MQIA-LOCAL-EVENT
 EVALUATE MQCFIN-VALUE
   WHEN MOEVR-ENABLED
     MOVE 'ENABLED
                               ' TO WRK-OTHER
   WHEN MQEVR-DISABLED
     MOVE 'DISABLED
                               ' TO WRK-OTHER
   WHEN OTHER
     MOVE '?|?' TO WRK-OTHER
 END-EVALUATE
 PERFORM STRING-OTHER
WHEN MOIA-REMOTE-EVENT
 EVALUATE MQCFIN-VALUE
   WHEN MQEVR-ENABLED
     MOVE 'ENABLED
                               ' TO WRK-OTHER
   WHEN MQEVR-DISABLED
                           ' TO WRK-OTHER
     MOVE 'DISABLED
   WHEN OTHER
     MOVE '?|?' TO WRK-OTHER
 FND-FVALUATE
 PERFORM STRING-OTHER
WHEN MQIA-START-STOP-EVENT
  EVALUATE MOCFIN-VALUE
   WHEN MQEVR-ENABLED
     MOVE 'ENABLED
                               ' TO WRK-OTHER
   WHEN MOEVR-DISABLED
                               ' TO WRK-OTHER
     MOVE 'DISABLED
   WHEN OTHER
     MOVE '?|?' TO WRK-OTHER
 END-EVALUATE
 PERFORM STRING-OTHER
WHEN MQIA-PERFORMANCE-EVENT
 EVALUATE MQCFIN-VALUE
   WHEN MQEVR-ENABLED
     MOVE 'ENABLED
                               ' TO WRK-OTHER
   WHEN MQEVR-DISABLED
                               ' TO WRK-OTHER
     MOVE 'DISABLED
   WHEN OTHER
     MOVE '?|?' TO WRK-OTHER
 END-EVALUATE
 PERFORM STRING-OTHER
WHEN MOIA-CLUSTER-WORKLOAD-LENGTH
  PERFORM EXP-NUMBER
WHEN MQIA-PAGESET-ID
 PERFORM EXP-NUMBER
```

```
WHEN MOIACF-EVENT-ORIGIN
         EVALUATE MQCFIN-VALUE
           WHEN MQEVO-OTHER
                                       ' TO WRK-OTHER
             MOVE 'OTHER
           WHEN MQEVO-CONSOLE
                                        ' TO WRK-OTHER
             MOVE 'CONSOLE
           WHEN MQEVO-INIT
             MOVE 'INIT
                                        ' TO WRK-OTHER
           WHEN MOEVO-MSG
                                       ' TO WRK-OTHER
             MOVE 'MESSAGE
           WHEN MQEVO-MQSET
             MOVE 'MQSET
                                        ' TO WRK-OTHER
           WHEN MQEVO-INTERNAL
             MOVE 'INTERNAL
                                       ' TO WRK-OTHER
           WHEN OTHER
             MOVE '?!?' TO WRK-OTHER
         END-EVALUATE
         PERFORM STRING-OTHER
       WHEN MQIACF-EVENT-APPL-TYPE
         EVALUATE MOCFIN-VALUE
     ZOS MVS OS39Ø ARE THE SAME
           WHEN MQAT-ZOS
             MOVE 'Z/OS
                                       ' TO WRK-OTHER
           WHEN MQAT-XCF
                                        ' TO WRK-OTHER
             MOVF 'XCF
           WHEN MQAT-CICS-BRIDGE
             MOVE 'CICSBRIDGE
                                        ' TO WRK-OTHER
           WHEN MOAT-NOTES-AGENT
             MOVE 'NOTESAGENT
                                       ' TO WRK-OTHER
           WHEN MQAT-USER
             MOVE 'USER
                                        ' TO WRK-OTHER
           WHEN MQAT-BROKER
             MOVE 'BROKER
                                        ' TO WRK-OTHER
           WHEN MQAT-JAVA
                                        ' TO WRK-OTHER
             MOVE 'JAVA
           WHEN MQAT-DQM
                                        ' TO WRK-OTHER
             MOVE 'DOM
* THESE ARE NOT VALID FOR CONFIGURATION EVENTS
           WHEN MQIA-AUTHORITY-EVENT
*
                                       ' TO WRK-OTHER
             MOVE 'AUTHORITY
           WHEN MQIA-CHANNEL-AUTO-DEF-EVENT
             MOVE 'AUTODEFINITION
                                       ' TO WRK-OTHER
           WHEN MQIA-CONFIGURATION-EVENT
                                       ' TO WRK-OTHER
             MOVE 'CONFIGURATION
           WHEN MQIA-INHIBIT-EVENT
             MOVE 'INHIBIT
                                        ' TO WRK-OTHER
           WHEN MQIA-LOCAL-EVENT
             MOVE 'LOCAL
                                       ' TO WRK-OTHER
           WHEN MQIA-PERFORMANCE-EVENT
                                      ' TO WRK-OTHER
             MOVE 'PERFORMANCE
```

```
WHEN MOIA-O-DEPTH-HIGH-EVENT
*
             MOVE 'QUEUEDEPTHHIGH ' TO WRK-OTHER
           WHEN MQIA-Q-DEPTH-LOW-EVENT
                                      ' TO WRK-OTHER
             MOVE 'QUEUEDEPTHLOW
           WHEN MQIA-Q-DEPTH-MAX-EVENT
                                      ' TO WRK-OTHER
             MOVE 'QUEUEDEPTHMAX
           WHEN MQIA-Q-SERVICE-INTERVAL-EVENT
             MOVE 'QUEUESERVICE
                                       ' TO WRK-OTHER
           WHEN MOIA-REMOTE-EVENT
            MOVE 'REMOTE
                                       ' TO WRK-OTHER
           WHEN MQIA-START-STOP-EVENT
            MOVE 'START/STOP
                                      ' TO WRK-OTHER
           WHEN OTHER
            MOVE '?|?' TO WRK-OTHER
         END-EVALUATE
         PERFORM STRING-OTHER
       WHEN MOIACF-OBJECT-TYPE
          EVALUATE MQCFIN-VALUE
             WHEN MQOT-CHANNEL
               MOVE 'CHANNEL' TO WRK-OTHER
             WHEN MQOT-NAMELIST
               MOVE 'NAMELIST' TO WRK-OTHER
             WHEN MQOT-PROCESS
               MOVE 'PROCESS' TO WRK-OTHER
             WHEN MOOT-O
               MOVE 'QUEUE' TO WRK-OTHER
             WHEN MQOT-STORAGE-CLASS
               MOVE 'STGCLASS' TO WRK-OTHER
             WHEN MQOT-Q-MGR
               MOVE 'QMGR'
                              TO WRK-OTHER
             WHEN MOOT-AUTH-INFO
               MOVE 'AUTHINFO' TO WRK-OTHER
             WHEN MQOT-CF-STRUC
               MOVE 'CFSTRUCT' TO WRK-OTHER
             WHEN OTHER
                MOVE '??UNKNOWN' TO WRK-OTHER
          END-EVALUATE
         PERFORM STRING-OTHER
       WHEN MQIA-QSG-DISP
         EVALUATE MQCFIN-VALUE
           WHEN MQQSGD-Q-MGR
             MOVE 'QMGR
                                       ' TO WRK-OTHER
           WHEN MQQSGD-COPY
            MOVE 'COPY
                                       ' TO WRK-OTHER
           WHEN MQQSGD-SHARED
            MOVE 'SHARED
                                       ' TO WRK-OTHER
           WHEN MOOSGD-GROUP
            MOVE 'GROUP
                                      ' TO WRK-OTHER
          WHEN OTHER
            MOVE '?|?' TO WRK-OTHER
```

```
END-EVALUATE
         PERFORM STRING-OTHER
* FINALLY, THIS HAS COME TO AN END
     END-EVALUATE.
 EXPLAIN-NUMBER-END.
     EXIT.
* HANDLE NUMBERS IN OUTPUT
 EXP-NUMBER SECTION.
     MOVE MOCFIN-VALUE TO WRK-NUMBER-RIGHT.
    MOVE ZERO TO L.
     MOVE SPACES TO WRK-NUMBER.
     PERFORM VARYING K FROM 1 BY 1 UNTIL K > 13
       IF WRK-NUMBER-ZWO (K:1) NOT = SPACE THEN
         ADD 1 TO L
          MOVE WRK-NUMBER-ZWO (K:1) TO WRK-NUMBER-X (L)
       FND-TF
     END-PERFORM.
     STRING AI-DESC (I, J) '(' WRK-NUMBER ')' DELIMITED BY
            SPACE INTO AI-EXP(I, J).
 EXP-NUMBER-END.
     EXIT.
* HANDLE YES/NO IN OUTPUT
 YES-NO SECTION.
     EVALUATE MQCFIN-VALUE
       WHEN YES-VALUE
         STRING AI-DESC (I, J) '(YES)'
         DELIMITED BY SPACE
                                    INTO AI-EXP (I, J)
       WHEN NO-VALUE
         STRING AI-DESC (I, J) '(NO)'
         DELIMITED BY SPACE
                                    INTO AI-EXP (I, J)
       WHEN OTHER
         STRING '||' AI-DESC (I, J) '(?|?|?)'
         DELIMITED BY SPACE
                                    INTO AI-EXP (I, J)
     END-EVALUATE.
YES-NO-END.
     EXIT.
* HANDLE STRINGS IN OUTPUT
 STRING-OTHER SECTION.
     STRING AI-DESC (I, J) '(' WRK-OTHER ')'
     DELIMITED BY SPACE
                                INTO AI-EXP (I, J).
 STRING-OTHER-END.
* FIND OUT WHERE A STRING ENDS SO TRAILING BLANKS ARE NOT PRINTED
 FIND-END-OF-STRING SECTION.
    MOVE ZERO TO S2.
     PERFORM VARYING S1 FROM 1 BY 1 UNTIL S1 > 256
       IF STRING256 (S1:1) NOT = " " THEN
        MOVE S1 TO S2
       END-IF
     END-PERFORM.
```

```
FIND-END-OF-STRING-END.
    EXIT.
     EJECT
* PROCESS SYSIN PARMS
 PARM-INPUT SECTION.
* SET ALL PARMS TO THEIR DEFAULT VALUES
     MOVE SPACE
                    TO WH3-QMGR
                       WH4-EVENT-QUEUE-NAME
                       W-USER-1
                       W-USER-2
                       W-USER-3
                       W-USER-4
                       W-USER-5.
     MOVE ON-VALUE TO W-DETAILS-DEFINE
                       W-DETAILS-ALTER
                       W-DETAILS-DELETE
                       W-DETAILS-REFRESH.
     MOVE OFF-VALUE TO W-BROWSE
                       W-SKIP-USER
                       W-SKIP-OBJ.
     MOVE "ON"
                    TO WH5-DETAILS-DEF
                       WH5-DETAILS-ALT
                       WH5-DETAILS-DEL
                       WH5-DETAILS-REF.
     MOVF "GFT"
                    TO WH7-BROWSE.
     OPEN INPUT SYSIN.
 PARM-INPUT-READ.
     READ SYSIN AT END GO TO PARM-INPUT-EOF.
     MOVE SPACE TO W-INPUT-KEYWORD W-INPUT-VALUE.
     UNSTRING SYSIN-DATA DELIMITED BY ALL SPACE INTO
         W-INPUT-KEYWORD
         W-INPUT-VALUE.
     EVALUATE W-INPUT-KEYWORD
         WHEN "QMGR"
            MOVE W-INPUT-VALUE TO WH3-QMGR
         WHEN "EVENTOUEUE"
            MOVE W-INPUT-VALUE TO WH4-EVENT-QUEUE-NAME
         WHEN "DETAILS-DEFINE"
            IF W-INPUT-VALUE = "OFF" THEN
               MOVE OFF-VALUE TO W-DETAILS-DEFINE
               MOVE "OFF"
                               TO WH5-DETAILS-DEF
            END-IF
         WHEN "DETAILS-ALTER"
            IF W-INPUT-VALUE = "OFF" THEN
               MOVE OFF-VALUE TO W-DETAILS-ALTER
                               TO WH5-DETAILS-ALT
               MOVE "OFF"
            END-IF
         WHEN "DETAILS-DELETE"
            IF W-INPUT-VALUE = "OFF" THEN
               MOVE OFF-VALUE TO W-DETAILS-DELETE
```

```
MOVE "OFF"
                           TO WH5-DETAILS-DEL
           END-IF
        WHEN "DETAILS-REFRESH"
            IF W-INPUT-VALUE = "OFF" THEN
              MOVE OFF-VALUE TO W-DETAILS-REFRESH
              MOVE "OFF"
                             TO WH5-DETAILS-REF
           END-IF
        WHEN "BROWSE"
           IF W-INPUT-VALUE = "ON" THEN
              MOVE ON-VALUE TO W-BROWSE
              MOVE "BROWSE"
                             TO WH7-BROWSE
           END-IF
        WHEN "SKIP-USER"
            UNSTRING SYSIN-DATA DELIMITED BY ALL SPACE INTO
                    W-INPUT-KEYWORD
                     W-USER-1 W-USER-2 W-USER-3 W-USER-4 W-USER-5
           MOVE
                    ON-VALUE
                               TO W-SKIP-USER
        WHEN "SKIP-OBJ"
           ADD 1 TO W-OBJSPTR
            IF W-OBJSPTR > W-OBJSMAX THEN
                      W-ERROR-12 TO W-SYSPRINT-DATA
             MOVE
             PERFORM PRINT-LINE
             MOVE
                      W-OBJSMAX TO W-OBJSPTR
           ELSE
              UNSTRING SYSIN-DATA DELIMITED BY ALL SPACE INTO
                      W-INPUT-KEYWORD
                      W-OBJSKIPTYPE(W-OBJSPTR)
                      W-OBJSKIPNAME(W-OBJSPTR)
             MOVE
                      ON-VALUE TO W-SKIP-OBJ
           END-IF
        WHEN OTHER
* IGNORE LINES STARTING WITH "*"
            IF W-INPUT-KEYWORD (1:1) = "*" THEN
             NEXT SENTENCE
           ELSE
             MOVE
                    W-INPUT-KEYWORD TO WE1-KEYWORD
             MOVE
                    W-ERROR-1
                                 TO W-SYSPRINT-DATA
             PERFORM PRINT-LINE
                    W-RC-WARNING TO W-RETURN-CODE
             MOVE
           END-IF
     END-EVALUATE.
* LOOP ON PARMLINE
     GO TO PARM-INPUT-READ.
* END INPUT ON SYSIN
 PARM-INPUT-EOF.
    CLOSE SYSIN.
     IF WH3-OMGR = SPACE THEN
        MOVE
               W-ERROR-2 TO W-SYSPRINT-DATA
       PERFORM PRINT-LINE
       MOVE W-RC-ERROR TO W-RETURN-CODE
```

```
END-IF.

IF WH4-EVENT-QUEUE-NAME = SPACE THEN

MOVE W-ERROR-3 TO W-SYSPRINT-DATA

PERFORM PRINT-LINE

MOVE W-RC-ERROR TO W-RETURN-CODE

END-IF.

IF W-RC-ERROR = W-RETURN-CODE THEN

GO TO MAIN-END

END-IF.
```

Editor's note: this article will be concluded next month.

Stefan Raabe Systems Programmer (Germany)

© Xephon 2005

Exploiting WebSphere Business Integration Message Broker statistics for accounting purposes

This article describes an accounting function implementation that exploits WebSphere Business Integration Message Broker (hereafter called WebSphere BI MB) statistics traces. This accounting function is implemented as part of the product WebSphere Business Integration for Financial Networks Base (abbreviated to WebSphere BI for FN) for z/OS Release 2 and used with WebSphere BI for FN Extension for SWIFTNet (ESN).

INTRODUCTION

The purpose of the accounting function is to provide information about the usage of WebSphere BI for FN at customer installations. This information is needed for two reasons. Firstly, the product is priced based on the number and size of financial messages that are processed by the customer. WebSphere BI for FN is used by many IT service providers that process financial messages for internal and external customers. The service providers need the accounting information to charge their clients based on the number of

message processed by the client. This solution exploits the capabilities that are already available with the broker.

WebSphere BI for FN is an IBM product consisting of a Base and different extensions. The Base part provides functionality and services that can be used to more easily create and deliver products on top of WebSphere BI MB – for example message auditing and configuration services to dynamically influence the processing of message flows. The elements of the accounting function are added as part of WebSphere BI for FN Base for z/OS Release 2.

There are multiple product extensions that provide valueadded functionality. For example, the extension for SWIFTNet provides access to the Secure IP Network, a private network operated by SWIFT. This extension supports different kinds of financial messages being sent and received and allows files to be transferred across the network.

The following sections describe the statistics capabilities of WebSphere BI MB and how this is exploited by WebSphere BI for FN.

MESSAGE BROKER STATISTICS OVERVIEW

With Version 5, WebSphere BI MB introduced functionality called accounting and statistics traces. The statistics and accounting function gathers dynamic information about the usage of message flows and processes details about the nodes that are involved in the processing of messages. Accounting and statistics information provides a customer with data about the usage of the broker that allows for chargeback for the invocation of message flows. Statistical data can also be used as the basis for monitoring and performance analysis tasks.

A message broker can provide different statistics:

Message flow statistics.

The statistics and accounting information for a message

flow includes information about the name of the flow, the name of the execution group a message flow is running in, the name of the broker, and information about the timeframe in which the data was gathered. In addition, it contains processing information, for example the number of messages processed in the measurement interval or the total, minimum, and maximum CPU time used to process the messages.

Message flow thread statistics.

Similar information as for a message flow is also collected for each thread that is processed for the message flow. For identification purposes, each thread is identified by a thread number.

Node statistics.

Node statistics contain information about all nodes within a message flow. For each node, information about its name, the number of input and output terminals and the node type is included. The node type is, for example, MQInputNode or ComputeNode. In addition, the statistics contain processing information, for example the number of times the node was invoked.

Terminal statistics.

For each terminal of a message processing node, the terminal statistics contain the name of the terminal, the information whether the terminal is an input or output terminal, and information about the number of invocations for this terminal.

The statistics and accounting information is gathered only if statistics and accounting is enabled. By default, the functionality is disabled. Collecting the statistics and accounting information is integrated in the broker. The broker must not be changed to get the information; also, a re-deploy of the message flows is not needed. A simple command can be used to turn the statistics on and off.

WebSphere BI MB provides two different types of statistics information – snapshot statistics and archive statistics. They can be used for different time periods. Each time period for each archiving type of statistics can be enabled and disabled separately and it is possible to enable both snapshot and archive statistics at the same time.

When snapshot statistics are enabled, the broker collects all information for a predefined short time interval and makes this information available. The time interval is roughly 20 seconds. It cannot be altered by a user.

Archive statistical data is designed more for accounting purposes and chargeback. This type of data is collected over a longer period. The default period is one hour, but it can be adjusted by a user in the range from 10 minutes to 10 days.

WebSphere BI MB can write the statistics and accounting information to different destinations. On all platforms the information can be written to the WebSphere BI MB user trace, and the broker can publish the information so that anybody interested in it can subscribe to the statistics and accounting information.

When writing the information to the WebSphere BI MB user trace, it must be handled like any other user trace information. It can be retrieved using the standard command **mqsireadlog** and formatted using the command **mqsiformatlog**. When using the user trace destination, tracing must not be active in parallel; if it is, the statistics and accounting information can be overwritten by the trace information. That's why this destination should mainly be used for short-time statistics information, eg when using the data for performance analysis. In this situation, usually a batch of messages is processed and afterwards the data is retrieved for analysis purposes. After that, the data is usually discarded.

The broker can also publish the statistics and accounting data. This is done using a predefined topic structure and the default subscription point. The topic structure looks like this:

The placeholders in this structure are substituted by the corresponding value for the broker name, the type of accounting and statistics information (which can be either SnapShot or Archive), the name of the execution group where the message flow is running, and the name of the message flow. Using this structure, an accounting application can subscribe to the information that it is interested in.

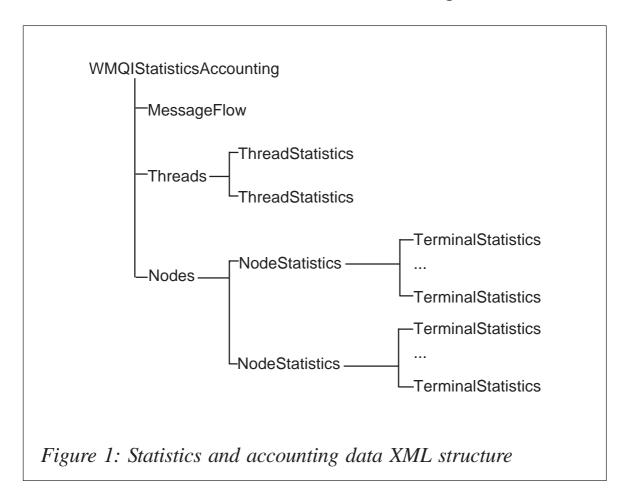
As can be seen from the topic name that starts with \$SYS, statistics and accounting data publications are broker publications. The broker is always allowed to publish on these topics. If topic-based security for the broker domain is used, the user name that is running the application that requests the statistics and accounting information must be allowed to issue the subscription.

When publishing the information, the broker is issuing a publication with an RFH2 header and the accounting and statistics information in the message body. The message body is in XML format. The information is structured in a folder structure as shown in Figure 1. The details of each statistic are available as attributes to the appropriate element in the tree. Further information and details of the attributes can be found in the WebSphere BI MB documentation.

Publish and subscribe allows an application to get the accounting and statistics information for a whole WebSphere BI MB broker domain.

On z/OS the WebSphere BI MB broker offers a third destination for the statistics and accounting data. This destination is the Systems Management Facility (SMF). SMF is a standard z/OS high-performance service that can be used to store data, eg accounting and performance-related data. This facility offers all the necessary functionality to handle this kind of data, for example to switch to a different dataset if one gets full.

In order to get the information written to SMF, the SMF destination for the statistics and accounting information in the broker must be enabled in addition to being enabled in the



broker. The user ID of the message broker must be allowed to write the SMF data by permitting the user ID of the broker to the BPX.SMF facility class.

With WebSphere BIMB two additional commands are available to define and control the settings for statistics and accounting information. The command **mqsichangeflowstats** is used to define the setting. Using this command, the setting for one type of statistics and accounting information for one broker can be changed. The setting can be changed for a specific execution group or for all execution groups in the broker. Accordingly, the settings can address a specific message flow or all message flows in the specified execution group.

Furthermore, it can be specified what kinds of statistics are requested and to which destination the information should be written. The broker allows different destinations for snapshot statistics and for archive statistics.

If the statistics and accounting function is turned on, message flow statistics are always gathered. In addition, thread statistics and node statistics can be controlled separately. Terminal statistics can be included only if node statistics are also requested.

To display the current settings for statistics and accounting processing, the new command **mqsireportflowstats** is provided. The settings can be requested for one type of statistics and accounting information at a time. The requested information can be at the same granularity as with **mqsichangeflowstats**, either for a specific execution group or for all execution groups of the broker, and for a specific message flow or all message flows in the specified execution group.

Once enabled, the broker writes the statistics and accounting information to the specified destination. This is done every time the interval for the type of information expires. But there are also other events that can force statistics and accounting information to be written, for example, if message flows are redeployed or if the broker is shutting down.

With CSD2 WebSphere BI MB introduced another capability to the statistics and accounting functionality. It allows the statistics information to be partitioned according to a customer-defined criterion. This criterion is the so-called Accounting Origin. To allow for partitioning of the statistics and accounting information, a message flow has to be modified to provide the Accounting Origin. This is done by providing a value in a field in the message environment, eg by using a compute node as shown below:

SET Environment.Broker.Accounting.Origin = 'MyDepartment';

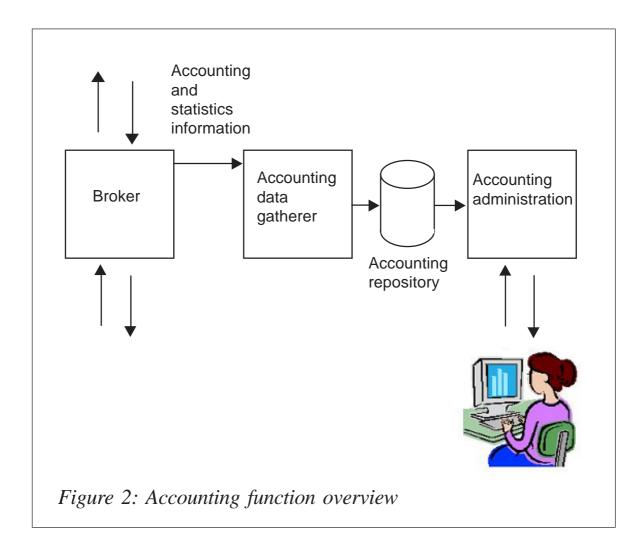
The information in the environment field is recognized when

the flow returns to its input node. There is no pre-defined value that has to be entered into this field, but usually partitioning could be done according to the department or organizational unit the message belongs to.

ACCOUNTING WITH WEBSPHERE BI FOR FN

The accounting function of WebSphere BI for FN is based on the message broker statistics and consists of multiple parts, as shown in Figure 2.

The first part is in the message broker. WebSphere BI for FN contains many message flows. But only a few are relevant to accounting. The relevant message flows process the messages for any number of clients, represented as Organization Units (OU) in WebSphere BI for FN. To be able to segregate the



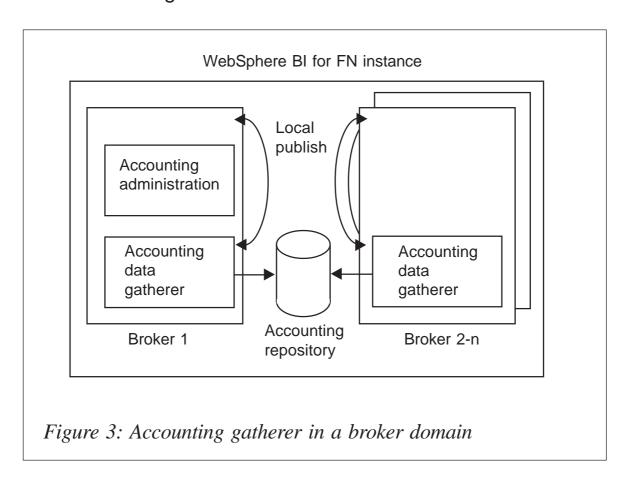
information for each OU, WebSphere BI for FN provides a node that can be inserted in those message flows that should be accounted. This node adds the information about the OU as one part of the message broker accounting origin into the environment of the message. Another part of the accounting information is derived from a property of the node. This property is called service type. The service type is introduced because, in most situations where the accounting function is used, there are at least two message flows that process the same kind of message. One message flow processes messages that should be sent via an external network, while another message flow processes messages that are received from the external network that is accessed through WebSphere BI for FN. Messages for both message flows should be accounted for in the same way. This can be achieved if both message flows use the same value for the service type property.

Once inserted, the broker collects the information, partitions it for each OU, and provides the statistics. As described above, the statistics have to be enabled for the relevant message flows. Enabling the flows is done as part of the deployment processing described by WebSphere BI for FN. For accounting purposes, WebSphere BI for FN requires archive statistics. This allows using snapshot statistics for other purposes, for example on-line monitoring.

The statistics information needs further processing. The information in SMF records and user trace are not immediately available. Therefore WebSphere BI for FN uses the destination XML. The message broker publishes the information as described above. A WebSphere BI for FN accounting data gatherer component subscribes itself to the corresponding topics. This component is implemented as a WebSphere BI MB message flow. This eases the processing of the information because parsing the published data structure is one of the basic functions of the message broker.

When processing in a message broker domain, there is one

such accounting data gatherer message flow on each broker, as shown in Figure 3.



In Figure 3, it can be seen that the accounting data gatherer registers only for local subscriptions. This ensures that the information is not processed multiple times, which would falsify the results. It also ensures that all messages are counted because there's no network between the publisher (the broker) and the subscriber (the accounting data gatherer) where the information could be delayed or lost.

The accounting data gatherer message flow extracts the information about the number of messages, the CPU costs for these messages, and the total size of all the messages. This information is contained in the message flow statistics – the minimum information provided when activating the statistics. This means the overhead for collecting the information can be minimized.

When extracted, the statistics information is stored in an

accounting repository. This repository is a database table in which the information for each message flow, OU, and service type is accumulated for each day. The reason for this granularity is that it provides flexibility when requesting information for different accounting periods, for example weekly, monthly, or quarterly.

Accessing the accounting repository using SQL is not very convenient for administrators. To ease administration of the accounting data, WebSphere BI for FN provides an accounting administration component. This consists of a message flow that performs all actions, and a command line program that accepts input from an administrator, formats this input into a WebSphere MQ message, receives the response from the message flow, and displays the results.

For administration purposes two actions are supported by the accounting administration message flow. These are a command to display accounting data and one command to delete old accounting data from the repository. Displaying accounting data can be done with different criteria to satisfy different usage scenarios. First of all, a query can be performed for all messages of a specific service type. This information is required to calculate the usage-based price of the product. The time span for which the information is requested is a parameter in the guery. The time span to use depends on the usage conditions for the product. Having this flexibility allows the conditions for subsequent releases to be changed, or to have different conditions based on the different service types of the messages. The command returns the accounting information for all available service types. Optionally, the result can be restricted to a specific service type.

A service provider is more interested in the usage information for each OU. A parameter of the query command allows the information to be restricted to a specific OU. If the service provider needs the information for different OUs the administrator has to issue the query for each OU.

The result of the query command always contains the complete information collected for the time span. This is the accumulated

number of messages, the accumulated CPU time, and the accumulated size of all messages. Which criterion is used depends on the product extension or the contract between the service provider and their customers. Which schema is used is independent of the accounting functions. It's possible that the conditions for using the product and the way a service provider charges his clients are different. For example, ESN accounts financial messages by the number of messages and files by file size.

Accounting data is stored for every day and every service type. This structure means that the amount of data is growing each day. Therefore it is recommended that users delete old accounting data if it is no longer needed. When deleting old information from the accounting repository, data that is still needed for further accounting is not allowed to be removed. Therefore the command to delete the old accounting data has a parameter that specifies the date up to which the data is removed. How long the data should be retained may differ from customer to customer. Nevertheless, a minimum time period is required by the product itself. The command to remove old accounting data checks that no data from this time period is deleted.

SUMMARY

WebSphere BI for FN exploits WebSphere BI MB statistics information to collect information about the usage of its message flows in the broker. The information is maintained in an accounting repository. The information that can be retrieved from this repository is used for usage-based charging for the product. If the product is implemented by a service provider, the information can also be used for charging clients based on their usage of the product. Since the accounting functionality is delivered with the WebSphere BI for FN Base product, any customer or independent software vendor can use the functionality for his own message flows.

Michael Groetzner (michael_groetzner@de.ibm.com) IBM (Germany)

© IBM 2005

MQ news

mValent has announced Version 2.2.of Infrastructure Automation Suite, its configuration, change, and release management software for Web-based J2EE applications that use WebSphere or BEA WebLogic. The product helps users manage and automate the pre-production configuration process for Webbased applications as they pass from development to production.

mValent's software provides a configuration management database for the configuration files for the various applications involved, including dictionary entries with definitions, bounds, and templates, and a polling mechanism to periodically check current configuration file settings to determine whether changes have been made.

The new release adds 'enablers' that automate the management of disparate and interdependent configuration definitions.

For further information contact: URL: www.mvalent.com/product/index.asp.

* * *

IBM has announced WebSphere Data Integration Suite, which is IBM's release of the integration platform it acquired from Ascential (who had code-named it Hawk). The software will include a new user interface, new metadata profiling, and enhanced linkage between Ascential's DataStage TX transactional and operational data-integration software and IBM's WBI Message Broker.

Future product integration plans include IBM providing a converged set of tools based on Eclipse for WBI and DataStage TX and a single repository architecture – including metadata discovery, exchange, and management – that will span existing IBM products.

For further information contact: URL: www.ascential.com/products/eis.html

* * *

IBM and Cisco have announced they jointly plan to deliver speech-enabled self-service solutions that combine IBM's WebSphere Voice Server product and Cisco's Customer Voice Portal.

The solutions combines IBM's integration and application infrastructure software and speech technology with Cisco's Internet Protocol (IP) communications and focus on self-service speech applications, which together can enable easier deployment of customized speech applications that enhance the customer experience, the companies said.

By using IBM WebSphere Application Server middleware, the solutions would allow contact centres to use open standards, including Voice XML and J2EE.

For further information contact your local IBM representative.

* * *

Mainsoft has announced Visual MainWin for J2EE Developer Edition (Grasshopper), a freely available Visual Studio .NET plug-in, enabling Visual Studio developers to develop Web applications for Linux. Access to enterprise features such as multi-CPU capabilities and fully-featured J2EE servers, including WebSphere, JBoss, and WebLogic, are available in Visual MainWin for J2EE Enterprise Edition.

For further information contact:

URL: www.mainsoft.com/news/press_releases/2005_05_24_01.aspx.



xephon